





MAZDA3 G20 PURE FEATURES – STANDARD ACROSS EVERY GRADE

- » 16-inch alloy wheels (silver finish)
- 7-inch TFT LCD multi-information meter display
- » 8.8-inch widescreen colour display (Mazda Connect)
- » Advanced keyless push-button engine start
- » Airbags SRS: front (driver and passenger), side (front), knee (driver) and curtain (front and rear)
- » Air-conditioning
- » Apple CarPlay® (USB)§ and Android Auto™ (USB)§
- Audio system with: AM/FM tuner,
 DAB+ Digital Radio and
 8 speakers
- » Blind Spot Monitoring (BSM)[†]
- » Bluetooth® (hands-free compatible)§
- Cylinder Deactivation
- » Driver Attention Alert (DAA)†

- » Electric parking brake with Auto Hold
- » Emergency Stop Signal (ESS)
- » Forward Obstruction Warning (FOW)
- » Headlamps (LED) with auto on/off function
- » High Beam Control (HBC)
- » Hill Launch Assist (HLA)
- » Lane-keep Assist System (LAS)†
- » Leather-wrapped: gear shift knob and steering wheel[~]
- » Mazda Connected Services*
- » Mazda Radar Cruise Control (MRCC)[†] with Stop & Go
- » Multi-function commander control
- » Parking sensors (rear)
- Exterior mirrors with power adjustment and auto folding function
- Power windows with auto up/down (all windows)

- Rear Cross Traffic Alert (RCTA)[†]
- » Reverse camera
- » Satellite navigation
- Seat trim: Black cloth
- » Seats (rear) with: 60/40 split-fold backrest
- » Smart Brake Support (SBS) Front, rear and rear crossing[†]
- » Tilt and telescopic adjustable steering wheel
- Traffic Sign Recognition (TSR)[†]
- Tyre Pressure Monitoring System (TPMS)[†]
- » USB-C input and charging port
- » Wiper (rear) with intermittent function
- Wipers (front) 2-speed with rain-sensing function

POWERTRAIN

- 2.0 litre in-line 4 cylinder 16 valve DOHC S-VT petrol with i-stop and cylinder deactivation
- » 114 kW @ 6,000 rpm (max. power)
- 200 Nm @ 4,000 rpm (max. torque)
- » 6-speed Automatic transmission
- Fuel consumption 5.9L/100kms*

OPTIONAL VISION TECHNOLOGY

- » 360° View Monitor†
- » 10.25" widescreen colour display (Mazda Connect)
- » Cruising & Traffic Support (CTS)†
- » Driver monitoring[†]
- » Front Cross Traffic Alert (FCTA)
- » Front parking sensors

§ Please check the compatibility of your device (particularly your mobile phone) with your Mazda Dealer as not all devices support connectivity or use all available features. †Driver assist technology only and should not be used in place of skilled and safe driving practices. It is the driver's sole responsibility to monitor vehicle surroundings and conditions and comply with all applicable laws at all times. *Fuel consumption figures are based on ADR 81/02 test results. They are useful in comparing the fuel consumption of different vehicles. They may not be the fuel consumption achieved in practice. This will depend on traffic and road conditions and how the vehicle is driven.





MAZDA3 G20 EVOLVE FEATURES – ADDITIONAL TO G20 PURE

- » 18-inch alloy wheels (metallic grey finish)
- » Air-conditioning (dual-zone climate control) with rear vents
- » Auto dimming interior rear-view mirror
- Paddle shift gear control

- » Seats (rear) with centre fold down armrest
- » Overhead sunglass storage box
- Apple CarPlay® (Wireless & USB)§
- » Android Auto™ (Wireless & USB)§
- » Wireless phone charger (Qi)§

POWERTRAIN

- » 2.0 litre in-line 4 cylinder 16 valve DOHC S-VT petrol with i-stop and cylinder deactivation
- » 114 kW @ 6,000 rpm (max. power)
- 200 Nm @ 4,000 rpm (max. torque)
- » 6-speed Automatic transmission
- Fuel consumption 5.9L/100kms*

OPTIONAL VISION TECHNOLOGY

- » 360° View Monitor†
- » 10.25" widescreen colour display (Mazda Connect)
- Cruising & Traffic Support (CTS)[†]
- Driver monitoring[†]
- » Front Cross Traffic Alert (FCTA)
- Front parking sensors

†Driver assist technology only and should not be used in place of skilled and safe driving practices. It is the driver's sole responsibility to monitor vehicle surroundings and comply with all applicable laws at all times. *Fuel consumption figures are based on ADR 81/02 test results.

They are useful in comparing the fuel consumption of different vehicles. They may not be the fuel consumption achieved in practice. This will depend on traffic and road conditions and how the vehicle is driven. § Please check the compatibility of your device (particularly your mobile phone) with your Mazda Dealer as not all devices support connectivity or use all available features.





MAZDA3 G20 TOURING FEATURES - ADDITIONAL TO G20 EVOLVE

- » 10.25" widescreen colour display (Mazda Connect)
- » Advanced keyless entry
- Exterior mirror with auto dimming function (driver side)
- Exterior mirrors with heating function
- Exterior mirrors with reverse tilt down function
- Exterior mirrors with position memory
- » Seat trim: Black leather#

- Seats (front) with: 10-way power adjustment (driver) including lumbar adjustment (driver) and 2-position memory
- Vanity mirrors (front) with illumination
- » 360° View Monitor†
- Cruising & Traffic Support (CTS)[†]
- » Driver monitoring[†]
- » Front Cross Traffic Alert (FCTA)†
- » Parking sensors (front)[†]

POWERTRAIN

- 2.0 litre in-line 4 cylinder 16 valve DOHC S-VT petrol with i-stop and cylinder deactivation
- » 114 kW @ 6,000 rpm (max. power)
- 200 Nm @ 4,000 rpm (max. torque)
- » 6-speed Automatic transmission
- » Fuel consumption 5.9L/100kms*

§ Please check the compatibility of your device (particularly your mobile phone) with your Mazda Dealer as not all devices support connectivity or use all available features. †Driver assist technology only and should not be used in place of skilled and safe driving practices. It is the driver's sole responsibility to monitor vehicle surroundings and conditions and comply with all applicable laws at all times. *Fuel consumption figures are based on ADR 81/02 test results. They are useful in comparing the fuel consumption of different vehicles. They may not be the fuel consumption achieved in practice. This will depend on traffic and road conditions and how the vehicle is driven.





MAZDA3 G25 EVOLVE SP FEATURES – ADDITIONAL TO G20 EVOLVE

- » 10.25" widescreen colour display(Mazda Connect)
- » 18-inch alloy wheels (black metallic finish)
- » Advanced keyless entry
- Exterior mirrors with auto dimming function (driver side)
- Exterior mirrors with reverse tilt down function
- » Black exterior mirrors
- Exterior mirrors with position memory

- Seats (front) with: 10-way power adjustment (driver) including lumbar adjustment (driver) and 2-position memory
- » 360° View Monitor†
- Cruising & Traffic Support (CTS)[†]
- » Driver monitoring[†]
- » Front Cross Traffic Alert (FCTA)[†]
- » Parking sensors (front)[†]

POWERTRAIN

- 2.5 litre in-line 4 cylinder 16 valve DOHC S-VT petrol with i-stop and cylinder deactivation
- » 139 kW @ 6,000 rpm (max. power)
- 252 Nm @ 4,000 rpm (max. torque)
- » 6-speed Automatic transmission
- » Fuel consumption 6.6L/100kms*

§ Please check the compatibility of your device (particularly your mobile phone) with your Mazda Dealer as not all devices support connectivity or use all available features. †Driver assist technology only and should not be used in place of skilled and safe driving practices. It is the driver's sole responsibility to monitor vehicle surroundings and conditions and comply with all applicable laws at all times. *Fuel consumption figures are based on ADR 81/02 test results. They are useful in comparing the fuel consumption of different vehicles. They may not be the fuel consumption achieved in practice. This will depend on traffic and road conditions and how the vehicle is driven.





MAZDA3 G25 GT FEATURES – ADDITIONAL TO G25 EVOLVE SP

- » 18-inch alloy wheels (metallic grey finish)
- » Exterior mirrors with heating function
- » Front seats with heating function
- Seat trim: Black leather~
- Steering wheel with heating function

POWERTRAIN

- 2.5 litre in-line 4 cylinder 16 valve DOHC S-VT petrol with i-stop and cylinder deactivation
- » 139 kW @ 6,000 rpm (max. power)
- » 252 Nm @ 4,000 rpm (max. torque)
- » 6-speed Automatic transmission
- » Fuel consumption 6.6L/100kms*





MAZDA3 G25 ASTINA FEATURES – ADDITIONAL TO G25 GT

- » 18-inch alloy wheels (black gloss finish)
- » 360° View Monitor†
- » Adaptive LED Headlights (ALH)[†]
- Cruising & Traffic Support (CTS)[†]
- Premium Bose® amplifier and
 12 speakers

- » Driver Monitor[†]
- Front Cross Traffic Alert (FCTA)[†]
- » Parking sensors (front)
- » Glass sunroof with power tilt and slide
- » Seat trim: Black leather or optional Burgundy leather~


POWERTRAIN

- 2.5 litre in-line 4 cylinder 16 valve DOHC S-VT petrol with i-stop and cylinder deactivation
- » 139 kW @ 6,000 rpm (max. power)
- 252 Nm @ 4,000 rpm (max. torque)
- » 6-speed Automatic transmission
- » Fuel consumption 6.6L/100kms*

[~] Leather interior includes some Maztex material on selected high impact surfaces. †Driver assist technology only and should not be used in place of skilled and safe driving practices. It is the driver's sole responsibility to monitor vehicle surroundings and conditions and comply with all applicable laws at all times. *Fuel consumption figures are based on ADR 81/02 test results. They are useful in comparing the fuel consumption achieved in practice. This will depend on traffic and road conditions and how the vehicle is driven.

MAZDA CONNECTED SERVICES

Convenience and peace of mind are at your fingertips with Mazda Connected Services[‡]. Seamlessly stay in touch with your Mazda through the MyMazda app, enabling you to effortlessly locate your vehicle, monitor its health status, send navigation directions directly to your car, and much more.



STOLEN VEHICLE ASSISTANCE

• In the event of your car being stolen, simply use the MyMazda app to request Stolen Vehicle Assistance. They'll track it in real-time and share the vehicle's location with the local police.





VEHICLE STATUS & HEALTH

• If there is a change in your vehicle status such as tyre pressure, you will be notified by an alert via push message through MyMazda app.






REMOTE LOCK

• Simply touch and hold the lock icon in the MyMazda app to easily lock your Mazda's doors from your smartphone.





• Use MyMazda app remote control on your smartphone or Apple Watch® to locate your vehicle more easily by flashing its lights.



VEHICLE LOCATOR

seat occupants.

SAFETY ASSURED

• The Vehicle Locator makes finding your car in a multi-storey car park easier than ever, using the map on your smartphone.

• In the event of a collision, Connected Services

sending an ambulance if needed. An emergency

SOS button is also within easy reach of the front

connects your vehicle to Emergency Services,



CURFEW NOTIFICATION

 Driver Alert and Parental Control update you when your vehicle is driving above a certain speed, distance, drive time or curfew.




GEOFENCE

• Keep a close eye on your vehicle by setting a predefined area that when the vehicle enters & exits, you are updated via the MyMazda App.

[‡] Connected services are subject to change at any time without notice. Mazda Connected Services are provided during a 3-year complimentary period starting from the vehicle registration date, with annual subscription fees applying thereafter. Once started, Connected Services cannot be refunded, but will remain available for reactivation on the vehicle if sold or transferred.

To use Connected Services, the MyMazda App must be installed on the customer's compatible phone, with an active MyMazda account and cellular mobile network coverage (which may vary by location). Not all devices support connectivity. Refer to your Owner's Manual for important feature details and related privacy information.

CHOOSE YOUR COLOUR AND INTERIOR TRIMS



[^] At extra cost. # Leather interior includes some Maztex material on selected high-impact surfaces.

Powertrain		Skyactiv-G 2.5					
Bore and stroke (mm)		83.5 x 91.2	89.0 x 100.0				
Compression ratio		13.0 : 1	13.0:1				
Emissions standard		Eu	ro stage 5				
Engine capacity (cc)		1,998	2,488				
Engine type		2.0 litre in-line 4 cylinder 16 valve DOHC S-VT petrol with i-stop and cylinder deactivation	2.5 litre in-line 4 cylinder 16 valve DOHC S-VT petrol with i-stop and cylinder deactivation				
Fuel consumption	(combined)	5.9	6.6				
(I/100km)*:	(extra-urban)	5.0	5.4				
	(urban)	7.3	8.6				
CO_2 emissions $(g/km)^*$:	(combined)	138	154				
Fuel system		Electroni	Electronic direct injection				
Fuel tank capacity (litres)			51				
Gear ratio	1st	3.552	3.552				
	2nd	2.022	2.022				
	3rd	1.347	1.347				
	4th	1.000	1.000				
	5th	0.745	0.745				
	6th	0.599	0.599				
	Reverse	3.052	3.052				
	Final drive	3.850	3.850				
Maximum power (kW @ rpr	n)	114kW @ 6,000rpm	139kW @ 6,000rpm				
Maximum torque (Nm @ rpi	m)	200Nm @ 4,000rpm	252Nm @ 4,000rpm				
Recommended fuel		Unleaded or E10 (91RON or higher)	Unleaded or E10 (91RON or higher)				
Throttle control		Electroni	Electronic (drive-by-wire)				
Transmission:		6-speed	Skyactiv-Drive				

^{*} Fuel consumption figures are based on ADR 81/02 test results. They are useful in comparing the fuel consumption of different vehicles. They may not be the fuel consumption achieved in practice. This will depend on traffic and road conditions and how the vehicle is driven.

Model Availability	G20 Pure	G20 Evolve	G20 Touring	G25 Evolve SP	G25 GT	G25 Astina
Hatch 2.0L I4 Skyactiv-G Petrol 6-speed Auto				_	_	_
2.5L I4 Skyactiv-G Petrol 6-speed Auto	_	_				
Chassis and Powertrain Technologies	G20 Pure	G20 Evolve	G20 Touring	G25 Evolve SP	G25 GT	G25 Astina
Active Air Shutter						
Automatic transmission drive selection						
Automatic transmission kickdown switch						
Cylinder Deactivation						
Electric Parking Brake with Auto Hold						
Electric power assist steering						
Hill Launch Assist (HLA)						
i-stop						
Skyactiv-Body						
Skyactiv-Chassis						
Skyactiv-Vehicle Dynamics G-Vectoring Control Plus (GVC-Plus)						
Paddle shift gear control	_					

 $[\]bullet = Standard, --= Not available.$

Chassis		G20 Pure	G20 Pure G20 Evolve G20 Touring G25 Evolve SP G25 GT G25 Astina						
Brake diameter (mm):	Front				295				
	Rear				265				
Brake type:	Front			Ve	ntilated disc				
	Rear				Solid disc				
Steering type				Electric _I	oower assist steering				
Suspension:	Front		MacPherson strut						
	Rear			To	orsion beam				
Turning circle kerb to kerb (m)					10.6				
Tyre size		205/60R16	215/45R18	215/45R18	215/45R18	215/45R18	215/45R18		
Tyre index		92V	89W	89W	89W	89W	89W		
Wheel size		16x6.5J	18x7.0J	18x7.0J	18x7.0J	18x7.0J	18x7.0J		
Wheel type			Alloy						
Tyre size (spare)			T125/70D16						
Wheel type (spare)			Temporary (steel)						

Weights and Capacities

Hatch		G20 Pure	G20e Evolve	G20 Touring	G25 Evolve SP	G25 GT	G25 Astina	
Cargo room volume VDA (litres)					295			
Kerb weight (kg):		1,418	1,418	1,418	1,417	1,417	1,429	
Towing capacity [¶] (kg):	Braked			1,	,200			
	Unbraked							
Tow-ball download maximum (kg)					80			

Dimensions

Hatch		G20 Pure	G20 Evolve	G20 Touring	G25 Evolve SP	G25 GT	G25 Astina
Ground clearance laden (mm)					150		
Overall length (mm)				4,	460		
Overall width (mm)	Excluding mirrors			1,	795		
	Mirrors folded			1,	850		
	Mirrors open			2,	.028		
Overall height (mm)				1,	435		
Track (mm):	Front			1,	.570		
	Rear			1,	.580		
Wheelbase (mm)				2,	725		

[¶] When fitted with a Mazda genuine towing kit. Subject to State and Territory regulations.

Exterior	G20 Pure	G20 Evolve	G20 Touring	G25 Evolve SP	G25 GT	G25 Astina
Daytime running lamps (halogen)						_
Daytime running lamps (LED)	_		_		—	
Door handles (body coloured)						
Exhaust extension (chrome)						
Front and rear bumpers (body coloured)						
Green-tinted windscreen, side and rear windows						
Headlamps (LED)						
Headlamps auto on/off function						
Exterior mirror (driver side) with auto dimming function	_	_				
Exterior mirrors with reverse tilt down function	_	_				
Exterior mirrors with power adjustment						
Exterior mirrors with 2-position memory function	_	_				
Exterior mirrors with auto folding function						
Exterior mirrors with heating function	_	_		_		
Power sliding and tilt glass sun-roof	_	_	_	_	_	
Power windows with auto up/down (all windows)						
Rear spoiler						
Keyless window open						
Tail-lamps (LED)						
Window demister (rear)						
Wipers (front) 2-speed with rain-sensing function						
Wiper (rear) with intermittent function						

 ⁼ Standard,=Not available.

Seats		G20 Pure	G20 Evolve	G20 Touring	G25 Evolve SP	G25 GT	G25 Astina
Seat trim:	Black cloth			—	—	_	_
	Black cloth with red trim	_	_	_		_	
	Black leather~	_	_		_		
	Burgundy leather~	_	_	_	_	_	O
Front seats with:	2-position memory function (driver)	_	_				
	10-way power adjustment (driver)	_	_				
	Adjustable head restraints						
	Heating function	_	_	—	-		
	Height adjustment (driver)						
	Height adjustment (passenger)	_					
	Lumbar adjustment (driver)	_	_				
	Rake and slide adjustment						
	Seat back pocket (passenger)						
Rear seats with:	60/40 split fold backrest						
	Adjustable head restraints						
	Centre fold down armrest						

Interior	G20 Pure	G20 Evolve	G20 Touring	G25 Evolve SP	G25 GT	G25 Astina
Active Driving Display						
Air-conditioning		—	_	_	_	
Air-conditioning (dual-zone climate control) with rear vents	_					
Ambient temperature display	•	•				
Centre armrest console with tray	•	•				
Critical function warning lights/chimes	•	•				
Cruise control	•					

 $[\]bullet =$ Standard, $\bigcirc =$ Option,- =Not available.

[~]Leather interior includes some Maztex material on selected high impact surfaces.

Interior		G20 Pure	G20 Evolve	G20 Touring	G25 Evolve SP	G25 GT	G25 Astina
Cupholders							
Door bottle holders (1	front and rear)						
Electric Parking Brake	with Auto Hold						
Glove box							
Instrument panel light	t dimmer						
Interior illumination:	Cargo room lamp						
	Entry system with delayed fade						
	Map reading spot lamps						
Leather-wrapped:	Gear shift knob						
	Steering wheel						
One touch (up and do	own) power windows (all)						
Overhead sunglass sto	orage box	_					
Paddle shift gear cont	rol	_					
Mazda Radar Cruise (Control (MRCC) with Stop & Go						
Rear-view mirror with	auto dimming function	—					
Tachometer and elect	ronic odometer/ tripmeter						
Tilt and telescopic adj	justable steering wheel						
Trip Computer							
USB charging ports	USB-C (2)						
Vanity mirrors (front)							
Vanity mirrors (front)	with illumination	_	_				

 $[\]bullet = Standard, --= Not available.$

[†]Driver assist technology only and should not be used in place of skilled and safe driving practices. It is the driver's sole responsibility to monitor vehicle surroundings and conditions and comply with all applicable laws at all times.

Infotainment		G20 Pure	G20 Evolve	G20 Touring	G25 Evolve SP	G25 GT	G25 Astina
8.8-inch widescree	n colour display (Mazda Connect)			_	_	_	_
10.25-inch widescr	reen colour display (Mazda Connect)	O*	O*				
AM/FM tuner							
Apple CarPlay®§	USB						
	Wireless	_					
Android Auto™§	USB						
	Wireless	_					
Bluetooth® hands-f	ree phone and audio capability§						
DAB+ digital radio							
Mazda Connected	Services						
Multi-function com	nmander control						
Premium Bose® am	plifier and speakers	_	_	_	_	_	
Radio Data System	(RDS) program information						
Satellite navigation							
Speakers (8)							_
Speakers (12)		_	_	_	_	_	
Steering wheel-mo	unted audio controls						
USB-audio input po	ort						
Wireless phone cha	arging§	_					

 $[\]bullet =$ Standard, $\bigcirc =$ Option, - =Not available.

[§] Please check the compatibility of your device (particularly your mobile phone) with your Mazda Dealer as not all devices support connectivity or use all available features.

^{*} Available as part of optional Vision Technology.

Vision Technology	G20 Pure	G20 Evolve	G20 Touring	G25 Evolve SP	G25 GT	G25 Astina
360° View Monitor†	O*	O*				
Cruising & Traffic Support (CTS) [†]	O*	O *				
Driver monitoring [†]	O*	O *				
Front Cross Traffic Alert (FCTA) [†]	O*	O *				
Front parking sensors [†]	O*	O *				
10.25-inch widescreen colour display (Mazda Connect)	O*	O *			•	

 ⁼ Standard, $\bigcirc =$ Option, - = Not available.

[†] Driver assist technology only and should not be used in place of skilled and safe driving practices. It is the driver's sole responsibility to monitor vehicle surroundings and conditions and comply with all applicable laws at all times.

^{*} Available as part of optional Vision Technology.

Safety and Secui	rity	G20 Pure	G20 Evolve	G20 Touring	G25 Evolve SP	G25 GT	G25 Astina
360° View Moni	tor [†]	O*	O*				
Adaptive LED He	eadlights (ALH) [†]	_	_	_	_	_	
Advanced keyles	s entry	_	_				
Advanced keyles	s push-button engine start						
Airbags SRS:	Front (driver and passenger)						
	Side (front)						
	Curtain (front and rear)						
	Knee (driver)						
Anti-lock Braking	g System (ABS)						
Blind Spot Monit	toring (BSM) [†]						
Childproof rear of	door locks						
Cruising & Traffic	Support	O*	\bigcirc^*				
Driver Attention	Alert (DAA)†						
Driver Monitorin	g	O*	O *				
Dynamic Stability	y Control (DSC)						
Electronic Brake-	force Distribution (EBD)†						
Emergency Brake	e Assist (EBA)†						
Emergency Stop	Signal (ESS) [†]						
Engine immobilis	ser						
Forward Obstruc	ction Warning (FOW)†						
Front Cross Traffi	c Alert (FCTA)†	O*	O*				
G-Vectoring Cor	ntrol Plus (GVC-Plus)†						
High Beam Cont	rol (HBC)†						
High mount stop	lamp						

 $[\]bullet =$ Standard, $\bigcirc =$ Option, - =Not available.

[†] Driver assist technology only and should not be used in place of skilled and safe driving practices. It is the driver's sole responsibility to monitor vehicle surroundings and conditions and comply with all applicable laws at all times.

^{*} Available as part of optional Vision Technology.

Safety and Security	G20 Pure	G20 Evolve	G20 Touring	G25 Evolve SP	G25 GT	G25 Astina
Hill Launch Assist (HLA)†						
ISOFIX child restraint anchor points and top tethers						
Lane-keep Assist System (LAS)†						
Left-hand-side convex (wide angle) exterior mirror						
Parking sensors (front)	O*	O*				
Parking sensors (rear)						
Rear Cross Traffic Alert (RCTA) [†]						
Remote central locking (2 transmitters)						
Reverse camera						
Seat-belt warning (front and rear)						
Seat-belts (front) with pretensioners, load-limiters and height adjustable shoulder anchorages	•	•				
Seat-belts 3-point lap-sash (all seats)			•			
Side impact door beams						
Smart Brake Support (SBS) with front pedestrian and cycle detection [†]		•	•	•	•	
Smart Brake Support - Rear (SCS-R)†						
Smart Brake Support - Rear Crossing (SBS-RC) [†]						
Traction Control System (TCS)						
Traffic Sign Recognition (TSR)						
Triple H safety construction with front and rear crumple zones		•		•	•	
Tyre Pressure Monitoring System (TPMS)						
Whiplash-minimising front seats						

 $[\]bullet =$ Standard, $\bigcirc =$ Option, - =Not available.

[†] Driver assist technology only and should not be used in place of skilled and safe driving practices. It is the driver's sole responsibility to monitor vehicle surroundings and conditions and comply with all applicable laws at all times.

^{*} Available as part of optional Vision Technology.



For further information, visit mazda.com.au or Freecall 1800 034 411

All care is taken to ensure the accuracy of this brochure and availability of vehicles and features at the time of publication, however, to the extent permitted by law, Mazda Australia Pty Ltd will not be liable for any loss suffered or incurred by a purchaser or prospective purchaser if the content is inaccurate or not up to date, or if it withdraws any vehicles or features referred to in the brochure from the market. Specifications, features and model availability may vary from state to state and may change without notice. Please refer to mazda.com.au or consult your Mazda Dealer prior to placing an order to ascertain current information on model availability, specifications, options, features and prices. Mazda Australia Pty Ltd ABN 78 004 690 804. 211A Wellington Road, Mulgrave, Victoria 3170. Published October 2024. MAZ15586